### Effects of blood-pressure-lowering treatment in hypertension: 9. Discontinuations for adverse events attributed to different classes of antihypertensive drugs: meta-analyses of randomized trials

Costas Thomopoulos<sup>a</sup>, Gianfranco Parati<sup>b,c</sup>, and Alberto Zanchetti<sup>d,e</sup>

**Background:** Choice of antihypertensive drugs is also based on the expected burden of adverse events associated with each class of agents, and we have recently identified treatment discontinuation for adverse events as a measure of treatment tolerability frequently reported in randomized controlled trials (RCTs).

**Objectives:** To investigate whether all classes of blood pressure (BP) lowering drugs increase discontinuations for adverse events when compared with placebo and whether risk of discontinuation is similar for all classes when compared in head-to-head RCTs.

**Methods:** RCTs of BP-lowering treatment were subdivided in groups according to class of drug compared with placebo or with other classes. Risk ratios and 95% confidence intervals of major cardiovascular events and of treatment discontinuations for adverse events were calculated (random-effects model).

Results: Thirty-eight placebo-controlled RCTs (147 788 patients) and 37 head-to-head RCTs (242 481 patients) provided comparative information on discontinuations for adverse events. All classes of drugs significantly increased discontinuations for adverse events over those occurring on placebo: risk ratio diuretics 2.23 (1.32-3.76), betablockers 2.88 (1.58-5.28), calcium antagonists 2.03 (1.17–3.56), angiotensin-converting enzyme inhibitors 2.78 (1.37-5.47), central agents 1.74 (1.24-2.45), with the single exception of angiotensin receptor blockers, which did not significantly increase adverse events over placebo [risk ratio 1.13 (0.78-1.62)]. Similarly, in head-to-head comparison RCTs with other classes, angiotensin receptor blockers were the only class associated with a significantly lower risk of adverse events [risk ratio 0.71 (0.58–0.87)] when head-to-head compared with other classes. Regression analysis also shows that incidence of discontinuations for adverse events is proportional to the number of antihypertensive and other cardiovascular drugs, which accounts for the high incidence of this outcome often found in groups randomized to placebo.

**Conclusion:** Reduction of cardiovascular events by all classes of BP-lowering drugs is accompanied by increased treatment discontinuations for adverse events, except when angiotensin receptor blockers are used. Treatment

discontinuations are also related to treatment often accompanying antihypertensive agents.

**Keywords:** adverse events, antihypertensive drugs, bloodpressure-lowering trials, cardiovascular event reduction, hypertension, meta-analysis, randomized controlled trials, treatment discontinuations

**Abbreviations:** ACE, angiotensin-converting enzyme; AE, adverse events; BP, blood pressure; CHD, coronary heart disease; CI, confidence interval; NNT, number needed to treat; RCT, randomized controlled trial; RR, risk ratio

#### INTRODUCTION

In previous meta-analyses of blood pressure (BP) lowering randomized controlled trials (RCTs), we identified 55 RCTs (involving 195 267 individuals) in which placebo treatment (or no treatment) was compared with a specific compound or compounds belonging to a specific drug class [1]. Meta-analyses of RCTs grouped by six major pharmacological classes showed that BP lowering by all classes of antihypertensive drugs is accompanied by significant reductions of stroke and major cardiovascular events, supporting the concept that reduction of these events is due to BP lowering *per se* rather than to specific drug properties [1]. A more direct comparison of the relative effectiveness of different classes of antihypertensive drugs in reducing cardiovascular morbidity and mortality was made by another set of meta-analyses of RCTs head-to-

Journal of Hypertension 2016, 34:1921-1932

<sup>a</sup>Department of Cardiology, Helena Venizelou Hospital, Athens, Greece, <sup>b</sup>Department of Cardiovascular, Neural and Metabolic Sciences, San Luca Hospital, Istituto Auxologico Italiano IRCCS, <sup>c</sup>Department of Medicine and Surgery, University of Milan Bicocca, <sup>d</sup>Scientific Direction, Istituto Auxologico Italiano IRCCS and <sup>e</sup>Centro Interuniversitario di Fisiologia Clinica e Ipertensione, Università degli Studi di Milano, Milan, Italy

Correspondence to Prof Alberto Zanchetti, Direzione Scientifica, Istituto Auxologico Italiano, Via L. Ariosto, 13, I-20145 Milano, Italy. Tel: +39 02 619112237; fax: +39 02 619112901; e-mail: alberto.zanchetti@auxologico.it

Received 13 May 2016 Revised 16 June 2016 Accepted 28 June 2016

J Hypertens 34:1921–1932 Copyright © 2016 Wolters Kluwer Health, Inc. All rights reserved.

DOI:10.1097/HJH.0000000000001052

head comparing antihypertensive drugs belonging to different pharmacological classes. Fifty RCTs for 58 two-drug comparisons were found eligible, and the resulting meta-analyses showed that the effects of all drug classes are not significantly different on most outcomes when their BP effect is equivalent, though some between-class differences were found, particularly as far as stroke and heart failure prevention was concerned [2]. It was concluded that there was no fixed paradigm of drug choice valuable for all hypertension patients.

Drug choice, however, is not only based on the expected benefits of cardiovascular morbidity and mortality reduction, but also on the burden of adverse events, often drug-class-specific, that may occur during antihypertensive treatment. The latter have never been systematically surveyed because of the multiple ways treatment adverse events were reported in RCTs. Recently, we have identified permanent treatment discontinuation attributed to treatment adverse events as a meaningful index of relevant adverse events frequently reported in RCTs, thus being able to quantitatively compare the benefits of outcome reduction and the burden of treatment discontinuations in BP-lowering RCTs, also as a function of the extent of BP lowering, the values of BP achieved and the levels of overall cardiovascular risk [3]. In the meta-analyses reported here, we have investigated the effects of different antihypertensive drug classes on permanent discontinuations of treatment due to adverse events, both in RCTs in which drugs of each class were compared with placebo (or no treatment) and in RCTs in which drugs of different classes were directly (head-to-head) compared, to establish whether the burden of adverse events is different when BP is lowered by different classes of drugs.

#### **METHODS**

#### Trial eligibility

The initial dataset of the present meta-analyses consists of the 70 RCTs of BP-lowering treatment (vs placebo or less-intense treatment) [4,5] and the 50 RCTs with 58 two-drug head-to-head comparisons [2] we have already mentioned. In creating the dataset, we had excluded all RCTs the data of which had been retracted by the authors.

Among the RCTs of placebo-controlled BP lowering, we have previously identified 50 RCTs providing information on permanent treatment discontinuations attributed to adverse events or, alternatively, on serious adverse events related to treatment [3]. This subset of placebo-controlled RCTs was reexamined to subdivide it in groups according to the drug class by which active treatment had been compared with placebo (see detailed criteria in [1]). The other set of RCTs, that of 58 head-to-head comparisons of the effect of BP lowering by drugs belonging to different classes, had already been subdivided in a number of groups according to the drug classes being compared [2]. These groups of RCTs have been further reexamined to identify those providing information on permanent treatment discontinuation attributed to adverse events or, in absence of this information, reporting serious adverse events to treatment. All searches were done by two of the

authors (C.T. and A.Z.), and any difference was settled by agreement.

#### **Outcomes**

Data on the seven morbidity and mortality outcomes analyzed in our previous meta-analyses [1–3] were extracted, but only for the RCTs providing data on treatment discontinuations (or serious adverse events) attributed to treatment, in order that benefits and adverse effects of treatment could be compared in the same RCTs.

#### **Drugs administered**

For placebo-controlled RCTs, data were also extracted relative to the number of cardiovascular drugs administered in the placebo and in the active treatment groups. Cardiovascular drugs included, in addition to antihypertensive agents, any lipid-lowering drug, antiplatelet drugs and antidiabetic agents. A few trials on hypertensive patients with diabetes did not report information on antidiabetic agents; in these cases, an average 1.5 antidiabetic drugs per patient has arbitrarily been assumed.

#### Statistical analyses

As in previous meta-analyses, data were used as tabulated in the original publications. For discontinuations due to adverse events (or serious adverse events), for which time-dependent data were not available, incidences in each treatment group were calculated for each RCT and the relative risk (RR) (risk ratio) estimates were combined using a random-effects model, in which the log risk ratio for every trial was weighted by the reciprocal of the variance of the log risk ratio. The random-effects model was used because for discontinuations the  $\chi^2 Q$  statistics always detected significant heterogeneity ( $P \leq 0.05$ ). For uniformity, the random-effects model was also used for morbidity and mortality outcomes.

In placebo-controlled RCTs, the effects of BP-lowering treatment were standardized to a difference of 10 mmHg SBP and 5 mmHg DBP by multiplying the risk ratio estimates in each trial by the appropriate factor after having considered the effects of the inverse variance of individual trials [4]. In head-to-head comparison RCTs, whenever the SBP/DBP difference between the treatment groups exceeded 1 mmHg, appropriate adjustments were done using factors derived from our meta-regression analyses [2].

In placebo-controlled RCTs, 5-year absolute risk changes (both reductions and increases), weighted for follow-up period inverse variance and sample size, of standardized BP-lowering treatment were also calculated as well as the number of patients needed to treat for 5 years to prevent one outcome or to cause one treatment discontinuation due to adverse events.

Relationship between number of cardiovascular drugs administered and incidence of treatment discontinuations due to adverse effects was studied by correlation and regression analyses.

All statistical analyses were done by the Comprehensive Meta-Analysis version 3 (Biostat, Englewood, New Jersey, USA). Statistical significance was defined as *P* value less

TABLE 1. Trials providing information on permanent discontinuations attributed to adverse events or on serious adverse events\*

D vs placebo (n = 29 038)	BB vs placebo (n = 17 976)	CA vs placebo (n = 11 479)	ACEI vs placebo ( <i>n</i> = 31 499)	ARB vs placebo ( <i>n</i> = 56 240)	Central vs placebo (n = 1556)
Australian [6]	HEP* [12]	ACTION [14]	AIPRI [20]	DIRECT-2 [27]	Barraclough [38]
HYVET* [7]	MRC mild [8]	CAMELOT [15]	BENEDICT* [21]	GISSI-AF [28]	Carter [39]
MRC mild [8]	MRC old [9]	Fogari [16]	CAMELOT [15]	IDNT [17]	HSCGS [40]
MRC old [9]	TEST [13]	IDNT [17]	DIABHYCAR [22]	I-PRESERVE [29]	Sprackling [41]
OSLO [10]		NICOLE [18]	DREAM [23]	IRMA-2 [30]	USPHS [42]
SHEP [11]		REIN-2 [19]	Fogari [16]	NAVIGATOR [31]	VA-2 [43]
			HOPE [24]	ORIENT [32]	
			Lewis [25]	PROFESS [33]	
			PEACE [26]	RENAAL [34]	
				ROADMAP [35]	
				SCOPE [36]	
				TRANSCEND [37]	

The acronyms of the trials are explained in the reference papers. ACEI, angiotensin-converting enzyme inhibitors; ARB, angiotensin receptor blockers; BB, beta-blockers; CA, calcium antagonists; Central, centrally acting drugs; D, diuretics. \* Indicates the trials that did not provide data on discontinuations for adverse events, but data on serious adverse events.

than 0.05, but no correction was made for multiple comparisons.

#### RESULTS

#### **Trials and patients**

Of the 50 RCTs of BP-lowering treatment previously found to report discontinuations attributed to adverse events or, alternatively, the occurrence of serious adverse events, 38 were identified as suitable for 43 comparisons with placebo (or no treatment) of the effects of treatment with drugs belonging to one of the six major classes of antihypertensive drugs. Of the 38 RCTs, 19 were among those we had defined as intentional BP-lowering trials and 19 among those defined as nonintentional BP-lowering trials, the latter comparing BP-lowering drugs with placebo and achieving a BP difference, although without the intention of investigating the effects of BP differences [4]. Inclusion criteria required that at least 40% of the patients included in a trial were hypertensive [4]. As indicated in Table 1, six trials (29038 patients) gave information on comparisons between diuretics and placebo, four trials (17976 patients) on comparisons between beta-blockers and placebo, six trials (11479 patients) on comparisons between calcium antagonists and placebo, nine trials (31499 patients) on comparisons between angiotensinconverting enzyme inhibitors (ACEIs) and placebo, 12 trials (56240 patients) on comparisons between angiotensin receptor blockers and placebo and six trials (1556 patients) on comparisons between central agents and placebo.

Among the 50 RCTs providing information on head-to-head comparisons of drugs belonging to different classes [2], 37 were found to report discontinuations for adverse events or the occurrence of serious adverse events, and could be used for six comparisons between diuretics and beta-blockers (26 294 patients), six comparisons between diuretics and calcium antagonists (48 568 patients), two comparisons between diuretics and ACE inhibitors (24 878 patients), one comparison between diuretics and angiotensin receptor blockers (2204 patients), 15 comparisons between diuretics and all other classes (85 595 patients), four comparisons between beta-blockers and calcium antagonists (44 825 patients), two comparisons

between beta-blockers and ACE inhibitors (1635 patients), two comparisons between beta-blockers and angiotensin receptor blockers (11392 patients), 14 comparisons between beta-blockers and all other classes (82616 patients), nine comparisons between calcium antagonists and ACE inhibitors (23836 patients), four comparisons between calcium antagonists and angiotensin receptor blockers (22244 patients), 24 comparisons between calcium antagonists and all other classes (146684 patients), three comparisons between ACE inhibitors and angiotensin receptor blockers (17728 patients), 18 comparisons between ACE inhibitors and all other classes (58939 patients) and 11 comparisons between angiotensin receptor blockers and all other classes (54507 patients) (Table 2).

## Adverse events in placebo-controlled randomized controlled trials of blood pressure lowering by different classes of drugs

#### Comparisons of different drug classes with placebo

Figure 1 summarizes benefits and adverse events of BP lowering (standardized to a SBP/DBP lowering of 10/5 mmHg) by different classes of drugs. For sake of brevity, benefits are represented by reduction in major cardiovascular events [the composite of stroke + coronary heart diseases (CHDs) + hospitalized heart failure, unless the composite of stroke and CHD was reported in a larger number of trials]. All classes of BP-lowering drugs significantly reduced cardiovascular events with the only exception of calcium antagonists, which however significantly reduced fatal and nonfatal stroke [risk ratio 0.53 (0.35-0.75)]. All classes of drugs significantly increased adverse events (as measured by treatment discontinuations due to adverse events) over those occurring with placebo by between two and three times, with a single relevant exception, that of angiotensin receptor blockers. BP lowering by this class of drugs was associated with a risk of discontinuations substantially similar to that occurring on placebo [risk ratio 1.13 (0.78-1.62)]. In terms of absolute risk changes, the excess of discontinuations due to adverse events was between two-fold and eight-fold higher than the reductions in major cardiovascular events when

Journal of Hypertension www.jhypertension.com 1923

TABLE 2. Trials of head-to-head comparisons of different drug classes providing information on permanent discontinuations attributed to adverse events or on serious adverse events\*

COPE* [44] ACCOMPLISH [48] ALLHAT [49] COPE* [44] All mer HAPPHY [45] ALLHAT [49] NESTOR* [54]  IPPPSH [46] COLM [50]	All 35 595)
	ntioned
IPPPSH [46] COLM [50]	
11 1 511 [ 10]	
MRC mild [8] INSIGHT [51]	
MRC old [9] MIDAS [52]	
VA-COOP [47] NICS-EH [53]	

				BB vs All (n=82616)
AA	ASK [55]	AASK [55]	COPE* [44]	All mentioned
AS	SCOT [56]	UKPDS-39 [59]	LIFE [60]	
ELS	SA [57]			
INV	VEST [58]			

CA vs ACEI (n = 23 836)	CA vs ARB (n = 22 244)	CA vs All (n = 146 684)
AASK [55]	CASE-J [65]	All mentioned +
ABCD-H [61]	IDNT [17]	CONVINCE [68]
ALLHAT [49]	NAGOYA* [66]	
BENEDICT* [21]	VALUE [67]	
CAMELOT [15]		
FACET [62]		
Fogari [16]		
JMIC-B [63]		
JMIND* [64]		

ACEI vs ARB (n = 17728)	ACEI vs All (n = 58 939)
DETAIL [69] ONTARGET [70] ROAD [71]	All mentioned + REIN-stratum 1 [72] REIN-stratum 2 [73]
	ARB vs All

(n = 54 507)

All mentioned +

HIJ-CREATE [74]

The acronyms of the trials are explained in the reference papers. ACEI, angiotensin-converting enzyme inhibitors; ARB, angiotensin receptor blockers; BB, beta-blockers; CA, calcium antagonists; D, diuretics. \* Indicate the trials that did not provide data on discontinuations for adverse events, but data on serious adverse events.

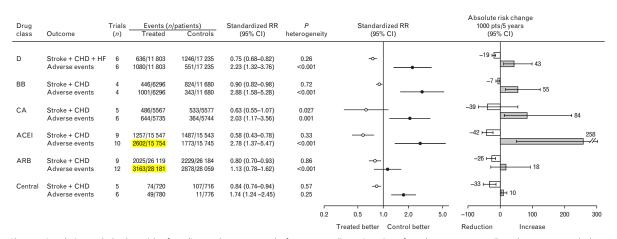


FIGURE 1 Changes in relative and absolute risk of cardiovascular events and of treatment discontinuations for adverse events attributed to treatment (Adverse events) in placebo-controlled randomized controlled trials using drugs of the pharmacological class indicated at the left. Standardized risk ratios and forest plots are risk ratios standardized to a SBP/DBP difference of 10/5 mmHg. Absolute risk changes are expressed for 1000 patients treated for 5 years with a standard SBP/DBP reduction of 10/5 mmHg. Cardiovascular outcomes are the composite of stroke and coronary heart disease or the composite of stroke, coronary heart disease and heart failure as indicated. ACEI, angiotensin-converting enzyme inhibitors; ARB, angiotensin receptor blockers; BB, beta-blockers; CA, calcium antagonists; Central, centrally acting drugs; CHD, coronary heart disease; CI, confidence interval; D, diuretics; HF, heart failure; RR, risk ratio.

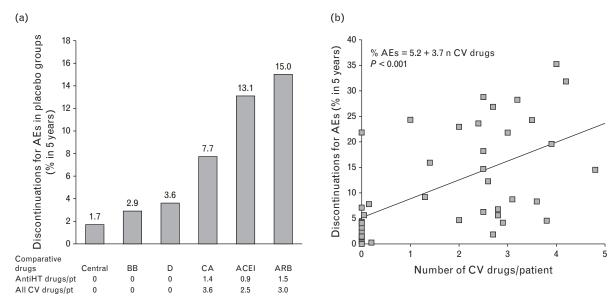


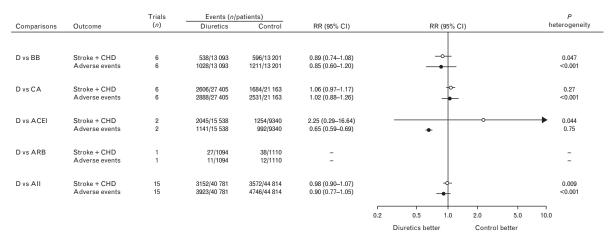
FIGURE 2 Relationships of treatment discontinuations for adverse events with number (mean per patient) of antihypertensive drugs and all cardiovascular drugs given to placebo-treated patients in trials comparing different classes of antihypertensive drugs with placebo. (a) Data from placebo patients grouped according to the active drug used for comparison: ACEI, angiotensin-converting enzyme inhibitors; AE, adverse events; AntiHT, antihypertensive; ARB, angiotensin receptor blockers; BB, beta-blockers; CA, calcium antagonists; Central, centrally acting drugs; CV, cardiovascular; D, diuretics. (b) Data for placebo patients from individual trials and regression line of discontinuation for adverse events (% in 5 years) on mean number of cardiovascular drugs per patient.

a 10/5 mmHg SBP/DBP lowering was induced by diuretics, calcium antagonists or ACE inhibitors. On the other hand, with angiotensin receptor blockers, excess of adverse events was lower than the absolute reduction of cardiovascular outcomes.

#### **Effect of concomitant medications**

As apparent from Fig. 2a, even in the placebo control groups, the risk of discontinuations due to adverse events was quite lower in earlier trials using diuretics, beta-blockers and centrally acting agents as active drugs (between 1.7 and 3.6% in 5 years) than in trials using more recent classes of compounds (calcium antagonists 7.7%, ACE inhibitors 13.1% and angiotensin receptor blockers 15% in 5 years). The bottom lines of Fig. 2a report weighted means of the number of antihypertensive agents and,

separately, of all cardiovascular drugs (antihypertensive, lipid lowering, antiplatelet, antidiabetic agents etc.) administered to each patient as a background treatment both in the placebo and actively treated groups. RCTs comparing diuretics, beta-blockers or centrally active drugs with placebo were generally older studies designed to prove the still unknown benefits of BP lowering, and the placebo patients did not receive any antihypertensive or cardiovascular drugs. On the other hand, RCTs comparing calcium antagonists, ACE inhibitors or angiotensin receptor blockers with placebo were done when the benefits of BP lowering had already been established and patients, including those randomized to placebo, received a background of 0.9-1.5 antihypertensive drugs, upon which either the active drug or placebo was added. In these more recent RCTs, increased awareness of the benefits of treating



**FIGURE 3** Comparisons of the effects of blood-pressure-lowering treatment based on diuretics vs the same blood pressure lowering based on other pharmacological classes on cardiovascular events and on treatment discontinuations for adverse events (Adverse events). The type of cardiovascular event considered was the composite of stroke and coronary heart disease. ACEI, angiotensin-converting enzyme inhibitors; All, all other classes together; ARB, angiotensin receptor blockers; BB, beta-blockers; CA, calcium antagonists; CHD, coronary heart disease; CI, confidence interval; D, diuretics; RR, risk ratio.

Journal of Hypertension www.jhypertension.com 1925

		Trials	Events (n/p	atients)				P
Comparisons	Outcome	(n)	Beta-blockers	Control	RR (95% CI)		RR (95% CI)	heterogeneity
BB vs D	Stroke + CHD	6	596/13 201	538/13 093	1.12 (0.93–1.35)			0.047
	Adverse events	6	1211/13 201	1028/13 093	1.18 (0.83–1.67)		+	<0.001
BB vs CA	Stroke + CHD	3	1569/22 084	1411/22 083	1.11 (0.97–1.26)			0.10
25 10 07 1	Adverse events	4	2736/22 525	2764/22 300	0.91 (0.77–1.09)			0.041
BB vs ACEI	CV death	2	44/799	48/836	1.13 (0.51–2.51)			0.09
JD VS ACLI	Adverse events	2	126/799	89/836	1.58 (1.25–1.99)		-	0.74
BB vs ARB	Stroke + CHD + HF	2	707/5677	626/5715	1.13 (1.03–1.25)		-0-	0.91
DO VS AIND	Adverse events	2	538/5677	288/5715	1.50 (0.77–2.93)		-	0.35
BB vs All	Stroke + CHD	12	2725/40 231	2503/41 291	1.09 (1.01–1.18)		-0-	0.08
JD VS AII	Adverse events	14	4635/40 672	4133/41 944	1.19 (0.98–1.44)		•	<0.001
						0.2	0.5 1.0 2.0	5.0
							-hlockers hetter Control hetter	5.0

FIGURE 4 Comparisons of the effects of blood-pressure-lowering treatment based on beta-blockers vs the same blood pressure lowering based on other pharmacological classes on cardiovascular events and on treatment discontinuations for adverse events (Adverse events). The type of cardiovascular events considered was the composite of stroke and coronary heart disease or the composite of stroke, coronary heart disease and heart failure; or cardiovascular death, as indicated. ACEI, angiotensin-converting enzyme inhibitors; All, all other classes together; ARB, angiotensin receptor blockers; BB, beta-blockers; CA, calcium antagonists; CHD, coronary heart disease; CI, confidence interval; CV, cardiovascular; D, diuretics; HF, heart failure; RR, risk ratio.

concomitant risk factors and the frequent involvement of high-risk patients caused a wide use of other cardiovascular drugs administered as background therapy to all patients, including those randomized to placebo, averaging 2.5–3.6 drugs.

The graph of Fig. 2b shows that a significant regression could be calculated from plotting the 5-year incidence of discontinuations for adverse events over the mean number of cardiovascular drugs received by patients randomized to placebo in the 38 RCTs here considered. A significant regression (*P* value <0.001) was found according to which discontinuations for adverse events increase by about 3.7% in 5 years every cardiovascular drug is added to the therapeutic regimen. The intercept of about 5% (for no active drug administration) probably represents discontinuations related to the awareness of possibly receiving treatment

(in most RCTs placebo was masked) or to the constraints of a trial.

Further, correlation and regression analyses were done to investigate the relationship between the 5-year rate of discontinuations for adverse events in the placebo groups of all 38 RCTs (43 comparisons) and the RR of increased discontinuations in the actively treated groups. The RR of discontinuations caused by active antihypertensive treatment was found to progressively decrease with progressive increase of the discontinuations caused by concomitant treatment in the placebo group [In RR = 0.97-0.038 adverse events (% in 5 years) in placebo group, P < 0.001]. This also means that concomitant treatment does not emphasize, but rather can partly obscure the contribution of randomized therapy to the discontinuations.

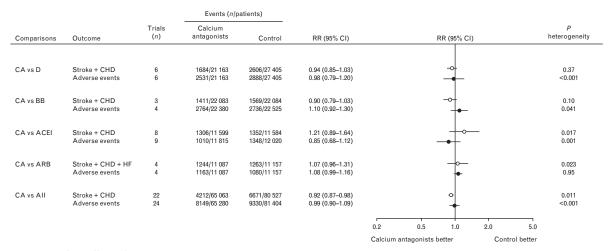


FIGURE 5 Comparisons of the effects of blood-pressure-lowering treatment based on calcium antagonists vs the same blood pressure lowering based on other pharmacological classes on cardiovascular events and on treatment discontinuations for adverse events (Adverse events). The type of cardiovascular events considered the composite of stroke and coronary heart disease or the composite of stroke, coronary heart disease and heart failure, as indicated. ACEI, angiotensin-converting enzyme inhibitors; All, all other classes together; ARB, angiotensin receptor blockers; BB, beta-blockers; CA, calcium antagonists; CHD, coronary heart disease; CI, confidence interval; D, diuretics; HF, heart failure; RR, risk ratio.

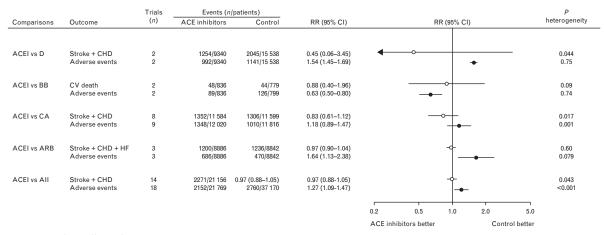


FIGURE 6 Comparisons of the effects of blood-pressure-lowering treatment based on angiotensin-converting enzyme inhibitors vs the same blood pressure lowering based on other pharmacological classes on cardiovascular events and on treatment discontinuations for adverse events (Adverse events). The type of cardiovascular events considered was the composite of stroke and coronary heart disease or the composite of stroke, coronary heart disease and heart failure; or cardiovascular death, as indicated. ACEI, angiotensin-converting enzyme inhibitors; AII, all other classes together; ARB, angiotensin receptor blockers; BB, beta-blockers; CA, calcium antagonists; CHD, coronary heart disease; CI, confidence interval; CV, cardiovascular; D, diuretics; HF, heart failure; RR, risk ratio.

# Adverse events in randomized controlled trials head-to-head comparing blood pressure lowering belonging to different pharmacological classes

Figures 3–7 summarize effects on cardiovascular events (the composite of stroke and coronary events or of stroke, coronary events and heart failure) and on adverse events (discontinuations attributed to adverse events and serious adverse events) in RCTs comparing BP-lowering drugs belonging to different classes.

Although differences between classes of antihypertensive drugs on the risk of major cardiovascular events are usually small and seldom statistically significant [2], differences on the risk of adverse events are more remarkable. Diuretics, beta-blockers and calcium antagonists do not show any significant difference in the risk of discontinuations when each of the three classes is compared with the other four classes together (Figs. 3–5). ACE inhibitors

appear to be associated with a small (27%) higher risk of discontinuations than the other classes (Fig. 6), and angiotensin receptor blockers are the only class of BP-lowering drugs that is associated with a significant 29% lower risk of discontinuations for adverse events (Fig. 7).

There is some suggestion that the slightly higher risk of discontinuations with ACE inhibitors compared with all other classes [risk ratio 1.27 (1.09–1.47), 18 RCTs] may mostly result from a large prevalence of patients (30%) in whom ACE inhibitors were compared with angiotensin receptor blockers [risk ratio 1.64 (1.13–2.38)]. As angiotensin receptor blockers differed from all other classes by a lower risk of discontinuation and prevalence of comparisons with angiotensin receptor blockers was quite different for different drug classes (only 3% of patients for diuretics, 14% for beta-blockers, 15% for calcium antagonists and as many as 30% for ACE inhibitors), an additional analysis was done comparing each major BP-lowering drug class with all

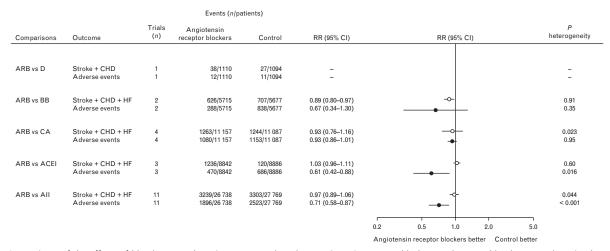
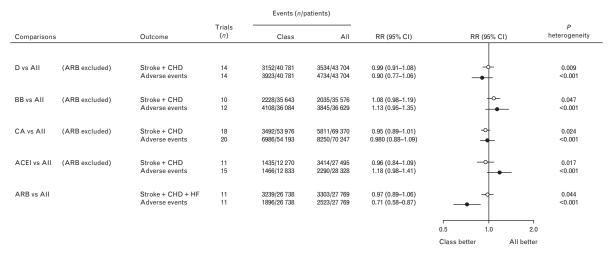


FIGURE 7 Comparisons of the effects of blood-pressure-lowering treatment based on angiotensin receptor blockers vs the same blood pressure lowering based on other pharmacological classes on cardiovascular events and on treatment discontinuations for adverse events (Adverse events). The type of cardiovascular events considered was the composite of stroke and coronary heart disease or the composite of stroke, coronary heart disease and heart failure, as indicated. ACEI, angiotensin-converting enzyme inhibitors; AII, all other classes together; ARB, angiotensin receptor blockers; BB, beta-blockers; CA, calcium antagonists; CHD, coronary heart disease; CI, confidence interval; D, diuretics; HF, heart failure; RR, risk ratio.

Journal of Hypertension www.jhypertension.com 1927



**FIGURE 8** Comparisons of the effects of blood-pressure-lowering treatments based on diuretics, beta-blockers, calcium antagonists and angiotensin-converting enzyme inhibitors vs all other classes of drugs excluding angiotensin receptor blockers. The type of cardiovascular events considered was the composite of stroke and coronary heart disease or the composite of stroke, coronary heart disease and heart failure, as indicated. ACEI, angiotensin-converting enzyme inhibitors; All, all other classes together; ARB, angiotensin receptor blockers; BB, beta-blockers; CA, calcium antagonists; CHD, coronary heart disease; CI, confidence interval; D, diuretics; HF, heart failure; RR, risk ratio.

other drug classes, angiotensin receptor blockers excluded. Figure 8 shows that, once angiotensin receptor blockers are considered separately, each drug class did not differ from all others together as far as discontinuations for adverse events or serious adverse events.

#### **DISCUSSION**

For the first time, the present set of meta-analyses has investigated the effects of different classes of BP-lowering drugs (either compared with placebo or directly compared each with others) on both cardiovascular events and a meaningful index of treatment-related adverse events, such as permanent treatment discontinuation attributed to adverse events.

The most relevant conclusion of these analyses is that although the beneficial effect of the various classes of antihypertensive agents on major cardiovascular events is substantially similar once SBP/DBP values are reduced to the same extent [2], the untoward effects represented by adverse events leading to permanent treatment discontinuation are not the same with all classes of drugs. When compared with placebo treatment, all major classes of BP-lowering drugs (diuretics, beta-blockers, calcium antagonists, ACE inhibitors and central agents) significantly and markedly (two-fold to three-fold) increase treatment discontinuations, with the relevant exception of angiotensin receptor blockers that have been found not to increase discontinuations over those occurring with placebo.

Similarly, when directly compared in head-to-head trials, diuretics, beta-blockers, calcium antagonists and ACE inhibitors (in particular, each class vs all the other classes together) have shown no differences or only small differences in the risk of discontinuations for adverse events, confirming what suggested by the meta-analysis of placebo-controlled RCTs, namely that all these classes of drugs are increasing treatment discontinuations for adverse events. Also in head-to-head comparison RCTs, the only exception appears to be represented by angiotensin

receptor blockers, which is the only class of BP-lowering agents associated with a significant 29% lower risk of discontinuations when compared with all other drugs together. In a sensitivity analysis, considering angiotensin receptor blockers separately, small differences in discontinuations between the other classes disappear (Fig. 7). This perfectly agrees with the abovementioned results of the meta-analyses of placebo-controlled RCTs, showing that angiotensin receptor blockers are the only class of antihypertensive agents not increasing the risk of discontinuations over those occurring with placebo.

The significantly lower risk of treatment discontinuations with angiotensin receptor blockers than other BP-lowering drugs found in our meta-analyses is consistent with the lower rate of discontinuations reported in observational studies, mostly from general practitioners and healthcare registries [75–78], although observational studies could not provide the additional information we have presented, that treatment with angiotensin receptor antagonists is indeed associated with a discontinuation risk not significantly different from placebo treatment. Significant differences in discontinuation risk between the other antihypertensive drug classes have been described in some [77,78] but not all [75,76] observational studies, but were not apparent in our meta-analyses of randomized comparative studies.

Although the advantage of current antihypertensive therapy is to have available a wide range of pharmacological classes substantially similar in their beneficial effects of lowering BP and reducing cardiovascular events, knowing that available classes display different levels of tolerability and have different levels of risk of leading to permanent treatment discontinuations may influence choice of antihypertensive agents in current medical practice. Indeed, even if caused by adverse events of trivial health impact, permanent discontinuations of treatment have obvious untoward implications on health by depriving the hypertensive patients of the beneficial effects of BP lowering [3].

Our present meta-analyses contribute another important piece of information. In a large number of

placebo-controlled RCTs, particularly those using the more recently introduced classes of BP-lowering drugs (calcium antagonists, ACE inhibitors and angiotensin receptor blockers), the risk of discontinuations was rather high even in the placebo group and associated with the high number of antihypertensive and cardiovascular drugs given as a background therapy accompanying randomized treatment. The highly significant regression equation we have been able to calculate indicates that any single drug added to the therapeutic regimen was accompanied by almost 4% of patients permanently discontinuing treatment in 5 years. Although increasing the number of antihypertensive agents to achieve BP goal and association of other cardiovascular drugs to treat other risk factors or concomitant diseases have been shown to potentiate cardiovascular disease prevention and should therefore continue to be recommended as prescribed by guidelines [79], awareness that in so doing there is an increased risk of treatment discontinuations for adverse events is likely to help physicians in finding the most tolerable drugs among those available and in strictly following up and supporting the patients receiving a large burden of drugs and therefore at greater risk of quitting treatment because of adverse events.

The strength of the analyses reported here is that the analyses are founded on all available RCTs in which a BPlowering drug belonging to one of the major pharmacological classes was compared with placebo or with a drug of a different class, provided information was given on discontinuations for adverse events or on serious adverse events. This means data from 38 placebo-controlled RCTs with 43 comparisons in 147788 patients followed up for about 4 years and from 37 RCTs with 43 head-to-head comparisons of two drugs of different classes in 242 481 patients followed up for about 4 years have been used. Also, the drug subgroups that have been separately analyzed have usually been large. The comparison with placebo of diuretics included 29 038 patients, that of betablockers 17 976, that of calcium antagonists 11 479, that of ACE inhibitors 31 499 and that of angiotensin receptor blockers 56240. Only the comparison of centrally acting drugs with placebo was small (1556 patients) because it was based on old trials, which used to be small. Head-to-head comparisons of drugs of a given class vs all other classes could take advantage from big data: 85 595, 82 616, 146 684, 58 939 and 54 507 patients for diuretics, beta-blockers, calcium antagonists, ACE inhibitors and angiotensin receptor blockers, respectively. Also, the regression analysis showing that the risk of treatment discontinuations in placebo patients progressively increases with the increase in the number of cardiovascular drugs concomitantly prescribed is based on data from 66687 patients.

Our analyses also have limitations. Head-to-head comparisons between BP-lowering drugs belonging to two specific classes were sometimes limited to a few trials (one, two or three trials). Therefore, although reporting these data for descriptive purposes, we have based our conclusions on comparisons of drugs belonging to a given class with drugs belonging to any other class (founded on at least 11 RCTs and 54507 patients). The limitations of the outcome we have chosen as a measurement of adverse events have been discussed at length in a previous article



**FIGURE 9** Benefits and burdens of various classes of antihypertensive drugs when compared with placebo (two upper rows) or with all other classes (angiotensin receptor blockers excepted). Effects considered are on the composite of stroke and coronary heart disease and on treatment discontinuations for adverse events. The direction of the effects of the class of drug indicated on the top of each column vs control (placebo or vs all other classes together, angiotensin receptor blockers excepted) is indicated by the colors – green, significantly better than control; yellow, not significantly different from control; red, significantly worse than control. ACEI, angiotensin-converting enzyme inhibitors; ARB, angiotensin receptor blockers; BB, beta-blockers; CA, calcium antagonists; D, diuretics.

[3]. Although the adverse event leading to discontinuation may sometimes be trivial and not directly impacting on health (such as ankle edema with calcium antagonists or cough with ACE inhibitors), the consequent permanent treatment discontinuation has a meaningful impact on health, depriving the patient of the protective effects exerted by BP-lowering drugs on mortality and cardiovascular morbidity. However, though discontinuation is an objective, hard outcome, its attribution to treatment adverse events remains subjective, that is dependent on the patient's opinion or the doctor's judgment, which probably accounts for the significant heterogeneity of most of the meta-analyses of adverse effects.

#### CONCLUSION

The first major conclusion of the present meta-analyses is that when compared with placebo, all classes of BP-lowering drugs, though able to significantly reduce the risk of major cardiovascular events, significantly increase risk of adverse events leading to permanent treatment discontinuations, with the distinct exception of angiotensin receptor blockers, the cardiovascular protective effect of which is not associated with increased discontinuations over those occurring on placebo. A second conclusion is that head-tohead comparisons of BP-lowering drugs belonging to different classes show that risk of cardiovascular outcomes and risk of adverse events leading to treatment discontinuations are not significantly different between different classes, again with the exception of angiotensin receptor blockers, which have similar effects as other drug classes on risk of cardiovascular outcomes, associated, however, with a significantly lower risk of discontinuations for adverse events. Characteristics of effectiveness and tolerability of the various BP-lowering drug classes are outlined in Fig. 9.

A further major conclusion of our analysis is that the risk of adverse events leading to treatment discontinuations is proportional to the number of drugs prescribed for cardiovascular prevention, including not only BP-lowering drugs, but also lipid-lowering, antiplatelet and antidiabetic agents.

A better awareness of the impact of drug-induced adverse events should not lead to a lesser use of life-saving

agents, but may help in a careful choice of the drugs best tolerated by the individual patient, in avoiding addition of drug to drug without controlling whether the added drug is effective (as often happens in the treatment of so-called resistant hypertension) and in a more successful follow-up of high-risk patients who require multiple drugs and whose adherence to this complex treatment requires closer assistance and newer approaches than those followed so far.

#### **ACKNOWLEDGEMENTS**

The corresponding author (A.Z.) is responsible for the design of the study and preparation of the first draft of the manuscript, A.Z. and C.T. have done the systematic review of the literature and extracted data, C.T. has conducted the meta-analyses, but all three authors (C.T., G.P. and A.Z.) have substantially contributed to interpretation of data, critical revision of the manuscript for important intellectual content and given final approval of the version to be published. The corresponding author (A.Z.) and C.T. take responsibility of the integrity of the analyses. The overview and meta-analyses were designed and conducted with funds made available to Istituto Auxologico Italiano by current research grants of the Ministry of Health of Italy, and in the context of contract EC 278249 (EU-MASCARA). C.T. was visiting investigator at the Istituto Auxologico Italiano, Milan under a fellowship granted by the Hellenic Society of Cardiology. The valuable help of Mrs Donatella Mihalich for literature searching and that of Mrs Paulina Wijnmaalen for preparation of manuscript and illustrations are gratefully acknowledged. The authors would like to thank Dr Jackie Bosch, Dr Salim Yusuf and Dr Michelle Zhang for kindly providing data on treatment discontinuations due to adverse events in the HOPE study.

#### **Conflicts of interest**

The authors declare no conflict of interest regarding the overview and meta-analyses, but C.T. declares consultancy fees from Astra Zeneca and lecture honoraria from Sanofi and Servier; G.P. declares lecture honoraria from Bayer, Daiichi Sankyo, Guidotti and Boehringer Ingelheim and A.Z. declares lecture honoraria from Menarini International, Recordati SpA and CVRx.

#### REFERENCES

- Thomopoulos C, Parati G, Zanchetti A. Effects of blood pressure lowering on outcome incidence in hypertension 4. Effects of various classes of antihypertensive drugs. Overview and meta-analyses. J Hypertens 2015; 33:195–211.
- Thomopoulos C, Parati G, Zanchetti A. Effects of blood pressure lowering on outcome incidence in hypertension 5. Head-to-head comparisons of various classes of antihypertensive drugs. Overview and meta-analyses. J Hypertens 2015; 33:1321–1341.
- Thomopoulos C, Parati G, Zanchetti A. Effects of blood pressure lowering on outcome incidence in hypertension.
   Outcome reductions versus discontinuations because of adverse drug events – meta-analyses of randomized trials. J Hypertens 2016; 34:1451–1463.
- Thomopoulos C, Parati G, Zanchetti A. Effects of blood pressure lowering on outcome incidence in hypertension. 1. Overview, metaanalyses and meta-regression analyses of randomized trials. *J Hyper*tens 2014; 32:2285–2295.
- Thomopoulos C, Parati G, Zanchetti A. Effects of blood pressure lowering on outcome incidence in hypertension.Effects of more versus less intensive blood pressure lowering and different achieved

- blood pressure levels updated overview and meta-analyses of randomized trials. *J Hypertens* 2016; 34:613–622.
- Management Committee. The Australian therapeutic trial in mild hypertension. *Lancet* 1980; 315:1261–1267.
- Beckett NS, Peters R, Fletcher AE, Staessen JA, Liu L, Dumitrascu D, et al. Treatment of hypertension in patients 80 years of age or older. N Engl J Med 2008; 358:1887–1898.
- Medical Research Council Working Party. MRC trial on treatment of mild hypertension: principal results. Br Med J 1985; 291:97–104.
- MRC Working Party. Medical Research Council trial of treatment of hypertension in older adults: principal results. Br Med J 1992; 304:405– 412
- Helgeland A. Treatment of mild hypertension: a five year controlled drug trial. The Oslo study. Am J Med 1980; 69:725–732.
- 11. SHEP Co-operative Research Group. Prevention of stroke by antihy-pertensive drug treatment in older persons with isolated systolic hypertension. Final results of the Systolic Hypertension in the Elderly Program (SHEP). *JAMA* 1991; 265:3255–3264.
- Coope J, Warrender TS. Randomised trial of treatment of hypertension in elderly patients in primary care. BMJ 1986; 293:1145–1151.
- Eriksson S, Olofsson B-O, Wester P-O, For the TEST (Tenormin after Stroke and TIA) Study Group. Atenolol in secondary prevention after stroke. *Cerebrovasc Dis* 1995; 5:21–25.
- Poole-Wilson PA, Lubsen J, Kirwan BA, van Dalen FJ, Wagener G, Danchin N, et al. Effect of long-acting nifedipine on mortality and cardiovascular morbidity in patients with stable angina requiring treatment (ACTION trial): randomised controlled trial. Lancet 2004; 364:849–857.
- Nissen SE, Tuzcu EM, Libby P, Thompson PD, Ghali M, Garza D, et al. Effect of antihypertensive agents on cardiovascular events in patients with coronary disease and normal blood pressure: the CAMELOT study: a randomized controlled trial. JAMA 2004; 292:2217–2225.
- Fogari R, Preti P, Zoppi A, Rinaldi A, Corradi L, Pasotti C, et al. Effects of amlodipine fosinopril combination on microalbuminuria in hypertensive type 2 diabetic patients. Am J Hypertens 2002; 15:1042–1049.
- Lewis EJ, Hunsicker LG, Clarke WR, Berl T, Pohl MA, Lewis JB, et al. Renoprotective effect of the angiotensin-receptor antagonist irbesartan in patients with nephropathy due to type 2 diabetes. N Engl J Med 2001; 345:851–860.
- Dens JA, Desmet WJ, Coussement P, De Scheerder IK, Kostopoulos K, Kerdsinchai P, et al. Long term effects of nisoldipine on the progression of coronary atherosclerosis and the occurrence of clinical events: the NICOLE study. Heart 2003; 89:887–892.
- Ruggenenti P, Perna A, Loriga G, Ganeva M, Ene-Iordache B, Turturro M, et al. Blood-pressure control for renoprotection in patients with nondiabetic chronic renal disease (REIN-2): multicentre, randomized controlled trial. Lancet 2005; 365:939–946.
- Maschio G, Alberti D, Janin G, Locatelli F, Mann JFE, Motolese M, et al. Effect of the angiotensin-converting-enzyme inhibitor benazepril on the progression of chronic renal insufficiency. The Angiotensin-Converting-Enzyme Inhibition in Progressive Renal Insufficiency Study Group. N Engl J Med 1996; 334:939–945.
- Ruggenenti P, Fassi A, Ilieva AP, Bruno S, Iliev IP, Brusegan V, et al., Bergamo Nephrologic Diabetes Complications Trial (BENEDICT) Investigators. Preventing microalbuminuria in type 2 diabetes. N Engl J Med 2004; 351:1941–1951.
- 22. Marre M, Lievre M, Chatellier G, Mann JF, Passa P, Ménard J, DIA-BHYCAR Study Investigators. Effects of low dose ramipril on cardio-vascular and renal outcomes in patients with type 2 diabetes and raised excretion of urinary albumin: randomised, double blind, placebo controlled trial (the DIABHYCAR study). BMJ 2004; 328:495.
- 23. DREAM Trial Investigators. Effects of ramipril and rosiglitazone on cardiovascular and renal outcomes in people with impaired glucose tolerance or impaired fasting glucose: results of the Diabetes REduction Assessment with ramipril and rosiglitazone Medication (DREAM) trial. Diabetes Care 2008; 31:1007–1014.
- The Heart Outcomes Prevention Evaluation Study Investigators. Effects
  of an angiotensin-converting-enzyme inhibitor, ramipril, on cardiovascular events in high-risk patients. N Engl J Med 2000; 342:145–153.
- Lewis EJ, Hunsicker LG, Bain RP, Rohde RD, The Collaborative Study Group. The effect of angiotensin converting-enzyme inhibition on diabetic nephropathy. N Engl J Med 1993; 329:1456–1462.
- The PEACE Trial Investigators. Angiotensin-converting-enzyme inhibition in stable coronary artery disease. N Engl J Med 2004; 351:2058–2068.

- Sjølie AK, Klein R, Porta M, Orchard T, Fuller J, Parving HH, et al. Effect
  of candesartan on progression and regression of retinopathy in type 2
  diabetes (DIRECT-Protect 2): a randomised placebo-controlled trial.
  Lancet 2008; 372:1385–1393.
- 28. The GISSI-AF Investigators. Valsartan for prevention of recurrent atrial fibrillation. *N Engl J Med* 2009; 360:1606–1617.
- Massie BM, Carson PE, McMurray JJ, Komajda M, McKelvie R, Zile MR, et al. Irbesartan in patients with heart failure and preserved ejection fraction. N Engl J Med 2008; 359:2456–2467.
- 30. Parving HH, Lehnert H, Bröchner-Mortensen J, Gomis R, Andersen S, Arner P, Irbesartan in Patients with Type 2 Diabetes and Microalbuminuria Study Group. The effect of irbesartan on the development of diabetic nephropathy in patients with type 2 diabetes. N Engl J Med 2001; 345:870–878.
- The NAVIGATOR Study Group. Effect of valsartan on the incidence of diabetes and cardiovascular events. N Eng J Med 2010; 362:1477–1490.
- 32. Imai E, Chan JC, Ito S, Yamasaki T, Kobayashi F, Haneda M, Makino H, For the ORIENT Study Investigators. Effects of olmesartan on renal and cardiovascular outcomes in type 2 diabetes with overt nephropathy: a multicentre, randomised, placebo-controlled study. *Diabetologia* 2011; 54:2978–2986.
- Yusuf S, Diener HC, Sacco RL, Cotton D, Ôunpuu S, Lawton WA, et al. Telmisartan to prevent recurrent stroke and cardiovascular events. N Engl. J Med 2008; 359:1225–1237.
- 34. Brenner BM, Cooper ME, de Zeeuw D, Keane WF, Mitch WE, Parving HH, *et al.* Effects of losartan on renal and cardiovascular outcomes in patients with type 2 diabetes and nephropathy. *N Engl J Med* 2001; 345:861–869.
- Haller H, Ito S, Izzo JL Jr, Januszewicz A, Katayama S, Menne J, et al., ROADMAP Trial Investigators. Olmesartan for the delay or prevention of microalbuminuria in type 2 diabetes. N Engl J Med 2011; 364:907–917.
- 36. Lithell H, Hansson L, Skoog I, Elmfeldt D, Hofman A, Olofsson B, et al. The Study on Cognition and Prognosis in the Elderly (SCOPE): principal results of a randomized double-blind intervention trial. J Hypertens 2003; 21:875–886.
- 37. Telmisartan Randomized Assessment Study in ACE intolerant subjects with cardiovascular disease (TRANSCEND) Investigators. Effects of the angiotensin-receptor blocker telmisartan on cardiovascular events in high-risk patients intolerant to angiotensin-converting enzyme inhibitors: a randomised controlled trial. *Lancet* 2008; 372:1174–1183.
- 38. Barraclough M, Bainton D, Cochrane AL. Control of moderately raised blood pressure. Report of a co-operative randomized controlled trial. *BMJ* 1973; 3:434–436.
- Carter BA. Hypotensive therapy in stroke survivors. *Lancet* 1970; 295:485–489.
- Hypertension-Stroke Cooperative Study Group. Effect of antihypertensive treatment on stroke recurrence. JAMA 1974; 229:409–418.
- Sprackling ME, Mitchell JR, Short AH, Watt G. Blood pressure reduction in elderly: a randomised controlled trial of methyldopa. *BMJ* 1981; 283:1151–1153.
- 42. Smith WM. Treatment of mild hypertension: results of a ten-year intervention trial. *Circ Res* 1977; 40:198–105.
- 43. Veterans Administration Cooperative Study Group on Antihypertensive Agents. Effects of treatment on morbidity in hypertension. Results in patients with diastolic blood pressures averaging 90 through 114 mm Hg. *JAMA* 1970; 213:1143–1152.
- 44. Matsuzaki M, Ogihara T, Umemoto S, Rakugi H, Matsuoka H, Shimada K, *et al.* Prevention of cardiovascular events with calcium channel blocker-based combination therapies in patients with hypertension: a randomized controlled trial. *J Hypertens* 2011; 29:1649–1659.
- 45. Wilhelmsen L, Berglund G, Elmfeldt D, Fitzsimons T, Holzgreve H, Hosie J, *et al.* Beta-blockers versus diuretics in hypertensive men: main results from the HAPPHY trial. *J Hypertens* 1987; 5:561–572.
- 46. The IPPPSH Collaborative Groups. Cardiovascular risk and risk factors in a randomized trial of treatment based on the beta-blocker oxprenolol: the International Prospective Primary Prevention Study in Hypertension (IPPPSH). J Hypertens 1985; 3:379–392.
- Veterans Administration Cooperative Study Group on Antihypertensive Agents. Comparison of propranolol and hydrochlorothiazide for the initial treatment of hypertension. II. Results of long-term therapy. *JAMA* 1982; 248:2004–2011.
- Jamerson K, Weber MA, Bakris GL, Dahlöf B, Pitt B, Shi V, et al. Benazepril plus amlodipine or hydrochlorothiazide for hypertension in high-risk patients. N Engl J Med 2008; 359:2417–2428.

- 49. ALLHAT Officers and Coordinators for the ALLHAT Collaborative Research Group. Major outcomes in high-risk hypertensive patients randomized to angiotensin-converting enzyme inhibitor or calcium channel blocker vs diuretic: the Antihypertensive and Lipid-Lowering Treatment to Prevent Heart Attack Trial (ALLHAT). *JAMA* 2002; 288:2981–2997.
- 50. Ogihara T, Saruta T, Rakugi H, Saito I, Shimamoto K, Matsuoka H, *et al.*, COLM Investigators. Combinations of olmesartan and a calcium channel blocker or a diuretic in elderly hypertensive patients: a randomized, controlled trial. *J Hypertens* 2014; 32:2054–2063.
- 51. Brown MJ, Palmer CR, Castaigne A, de Leeuw PW, Mancia G, Rosenthal T, et al. Morbidity and mortality in patients randomised to double-blind treatment with a long-acting calcium-channel blocker or diuretic in the International Nifedipine GITS study: Intervention as a Goal in Hypertension Treatment (INSIGHT). Lancet 2000; 356:366–372.
- Borhani NO, Mercuri M, Borhani PA, Buckalew VM, Canossa-Terris M, Carr AA, et al. Final outcome results of the Multicenter Isradipine Diuretic Atherosclerosis Study (MIDAS). A randomized controlled trial. *IAMA* 1996; 276:785–791.
- 53. National Intervention Cooperative Study in Elderly Hypertensives Study Group. Randomized double-blind comparison of a calcium antagonist and a diuretic in elderly hypertensives. *Hypertension* 1999; 34:1129–1133.
- 54. Marre M, Puig JG, Kokot F, Fernandez M, Jermendy G, Opie L, *et al.* Equivalence of indapamide SR and enalapril on microalbuminuria reduction in hypertensive patients with type 2 diabetes: the NESTOR Study. *J Hypertens* 2004; 22:1613–1622.
- Wright JT Jr, Bakris G, Greene T, Agodoa LY, Appel LJ, Charleston J, et al. Effect of blood pressure lowering and antihypertensive drug class on progression of hypertensive kidney disease: results from the AASK trial. JAMA 2002; 288:2421–2431.
- 56. Dahlöf B, Sever PS, Poulter NR, Wedel H, Beevers DG, Caulfield M, et al. Prevention of cardiovascular events with an antihypertensive regimen of amlodipine adding perindopril as required versus atenolol adding bendroflumethiazide as required, in the Anglo-Scandinavian Cardiac Outcomes Trial-Blood Pressure Lowering Arm (ASCOT-BPLA): a multicentre randomised controlled trial. Lancet 2005; 366:895–906.
- 57. Zanchetti A, Bond MG, Hennig M, Neiss A, Mancia G, Dal Palù C, et al. Calcium antagonist lacidipine slows down progression of asymptomatic carotid atherosclerosis: principal results of the European Lacidipine Study on Atherosclerosis (ELSA), a randomized, double-blind, long-term trial. Circulation 2002; 106:2422–2427.
- 58. Pepine CJ, Handberg EM, Cooper-DeHoff RM, Marks RG, Kowey P, Messerli FH, et al. A calcium antagonist vs a noncalcium antagonist hypertension treatment strategy for patients with coronary artery disease. The International Verapamil-Trandolapril Study (INVEST): a randomized controlled trial. JAMA 2003; 290:2805–2816.
- UK Prospective Diabetes Study Group. Efficacy of atenolol and captopril in reducing risk of macrovascular and microvascular complications in type 2 diabetes: UKPDS 39. BMJ 1998; 317:713–720.
- Dahlöf B, Devereux RB, Kjeldsen SE, Julius S, Beevers G, de Faire U, et al. Cardiovascular morbidity and mortality in the Losartan Intervention For Endpoint reduction in hypertension study (LIFE): a randomised trial against atenolol. Lancet 2002; 359:995–1003.
- 61. Estacio RO, Jeffers BW, Hiatt WR, Biggerstaff SL, Gifford N, Schrier RW. The effect of nisoldipine as compared with enalapril on cardiovascular outcomes in patients with noninsulin-dependent diabetes and hypertension. N Engl J Med 1998; 338:645–652.
- 62. Tatti P, Pahor M, Byington RP, Di Mauro P, Guarisco R, Strollo G, et al. Outcome results of the Fosinopril Versus Amlodipine Cardiovascular Events Randomized Trial (FACET) in patients with hypertension and NIDDM. Diab Care 1998; 21:597–603.
- 63. Yui Y, Sumiyoshi T, Kodama K, Hirayama A, Nonogi H, Kanmatsuse K, et al. Comparison of nifedipine retard with angiotensin converting enzyme inhibitors in Japanese hypertensive patients with coronary artery disease: the Japan Multicenter Investigation for Cardiovascular Diseases-B (JMIC-B) randomized trial. Hypertens Res 2004; 27:181–191.
- 64. Baba S, J-MIND Study Group. Nifedipine and enalapril equally reduce the progression of nephropathy in hypertensive type 2 diabetics. *Diabetes Res Clin Pract* 2001; 54:191–201.
- 65. Ogihara T, Nakao K, Fukui T, Fukiyama K, Ueshima K, Oba K, et al. Effects of candesartan compared with amlodipine in hypertensive patients with high cardiovascular risks: candesartan antihypertensive survival evaluation in Japan trial. Hypertension 2008; 51:393–398.

- 66. Muramatsu T, Matsushita K, Yamashita K, Kondo T, Maeda K, Shintani S, et al. Comparison between valsartan and amlodipine regarding cardiovascular morbidity and mortality in hypertensive patients with glucose intolerance: NAGOYA HEART Study. Hypertension 2012; 59:580–586.
- 67. Julius S, Kjeldsen SE, Weber M, Brunner HR, Ekman S, Hansson L, et al. Outcomes in hypertensive patients at high cardiovascular risk treated with regimens based on valsartan or amlodipine: the VALUE randomised trial. Lancet 2004; 363:2022–2031.
- Black HR, Elliott WJ, Grandits G, Grambsch P, Lucente T, White WB, et al. Principal results of the Controlled Onset Verapamil Investigation of Cardiovascular End Points (CONVINCE) trial. JAMA 2003; 289:2073– 2082.
- Barnett AH, Bain SC, Bouter P, Karlberg B, Madsbad S, Jervell J, et al. Angiotensin-receptor blockade versus converting-enzyme inhibition in type 2 diabetes and nephropathy. N Engl J Med 2004; 351:1952–1961.
- ONTARGET Investigators. Telmisartan, ramipril, or both in patients at high risk for vascular events. N Engl J Med 2008; 358:1547–1559.
- 71. Hou FF, Xie D, Zhang X, Chen PY, Zhang WR, Liang M, et al. Renoprotection of Optimal Antiproteinuric Doses (ROAD) Study: a randomized controlled study of benazepril and losartan in chronic renal insufficiency. *J Am Soc Nephrol* 2007; 18:1889–1898.
- Ruggenenti P, Perna A, Gherardi G, Garini G, Zoccali C, Salvadori M, et al. Renoprotective properties of ACE-inhibition in nondiabetic nephropathies with nonnephrotic proteinuria. *Lancet* 1999; 354:359– 364.
- 73. The GISEN Group (Gruppo Italiano di Studi Epidemiologici in Nefrologia). Randomised placebo-controlled trial of effect of ramipril on

- decline in glomerular filtration rate and risk of terminal renal failure in proteinuric, nondiabetic nephropathy. *Lancet* 1997; 349:1857–1863.
- 74. Kasanuki H, Hagiwara N, Hosoda S, Sumiyoshi T, Honda T, Haze K, et al. Angiotensin II receptor blocker-based vs. nonangiotensin II receptor blocker-based therapy in patients with angiographically documented coronary artery disease and hypertension: the Heart Institute of Japan Candesartan Randomized Trial for Evaluation in Coronary Artery Disease (HIJ-CREATE). Eur Heart J 2009; 30:1203–1212.
- 75. Hasford J, Mimran A, Simon WR. A population-based European cohort study of persistence in newly diagnosed hypertensive patients. *J Hum Hypertens* 2002; 156:569–575.
- Bourgault C, Sénécal M, Brisson M, Marentette MA, Gregiore J-P. Persistence and discontinuation patterns of antihypertensive therapy among newly treated patients: a population-based study. *J Hum Hypertens* 2005; 19:607–613.
- Burke TA, Sturkenboom MC, Lu SE, Wentworth CE, Lin Y, Rhoads GG.
  Discontinuation of antihypertensive drugs among newly diagnosed
  hypertensive patients in UK general practice. *J Hypertens* 2005;
  24:1193–1200.
- 78. Corrao G, Zambon A, Parodi A, Poluzzi E, Baldi I, Merlino L, *et al.* Discontinuation of and changes in drug therapy for hypertension among newly-treated patient: a population-based study in Italy. *J Hypertens* 2008; 26:819–824.
- 79. Mancia G, Fagard R, Narkiewicz K, Redón J, Zanchetti A, Böhm M, et al. The Task Force for the management of arterial hypertension of the European Society of Hypertension (ESH) and of the European Society of Cardiology (ESC). 2013 ESH/ESC Guidelines for the management of arterial hypertension. J Hypertens 2013; 31:1281–1357.

#### **Reviewers' Summary Evaluations**

#### **Reviewer 1**

In many of the trials meta-analyzed in this paper the drugs were given for other indications than hypertension. As pointed out by the authors, inclusion criteria required that at least 40% of the patients included in a trial were hypertensive. However, the ARB finding seems strong whatever indication despite using the discontinuations as the index of drug-related adverse events. It is a finding that fits well with experience in clinical practice and data from pharmacy registries, and it seems to be a strong argument for physicians to make the choice of ARB over ACEI (in particular), maybe even ARB over non-RAAS blockers for the indication hypertension.

#### **Reviewer 2**

This meta-analysis focused on antihypertensive treatment discontinuations due to adverse events in randomized controlled studies is certainly of interest and nicely complements the other meta-analysis published by the same authors.

With the notable exception of angiotensin receptor blockers, all antihypertensive drug classes appear to be associated with increased, similar rates of adverse events compared to placebo.

The impact of the number of other drugs prescribed for cardiovascular prevention, especially in more recent trials testing newer antihypertensive drugs, is also nicely emphasized.